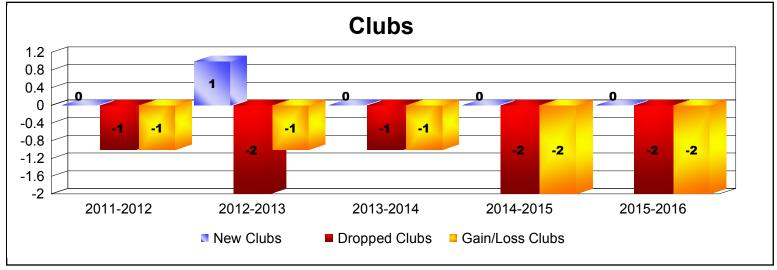
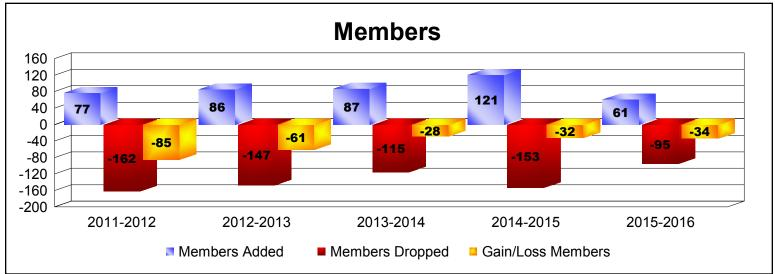
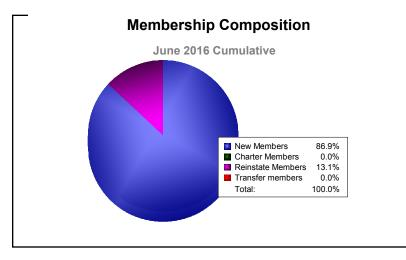
District 8 O

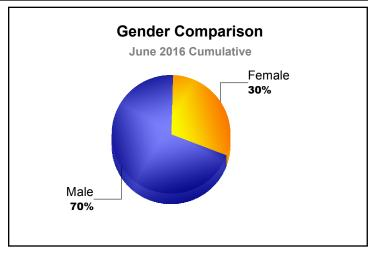
As of June 2016 Cumulative

Year	New Clubs	Dropped Clubs	Gain/ Loss Clubs	New Members	Charter Members	Reinstate Members	Transfer Members	Total Member Added	Total Members Dropped	Gain/ Loss Members
2011-2012	0	-1	-1	75	0	2	0	77	-162	-85
2012-2013	1	-2	-1	54	27	4	1	86	-147	-61
2013-2014	0	-1	-1	80	3	2	2	87	-115	-28
2014-2015	0	-2	-2	99	5	14	3	121	-153	-32
2015-2016	0	-2	-2	53	0	8	0	61	-95	-34
Average	0	-2	-1	72	7	6	1	86	-134	-48









MBR0065 Page 1 of 1 9/15/2016 10:45:54AM